32

About ZWCAD

Developed by ZWSOFT CO., LTD.(Guangzhou), which has helped 900,000 users from 90 countries create amazing things, ZWCAD is a powerful, reliable and DWG compatible CAD solution for worldwide users. Available in 15 languages, it provides innovative, collaborative and customizable features to designers and engineers in various industries such as AFC and MFG

THE CHOICE OF OVER 900,000 USERS FROM 90 COUNTRIES.

ZWSOFT CO., LTD.(Guangzhou) Add: Room 01-08, 32/F, Pearl River Tower, No.15, Zhujiang West Road, Tianhe District Guangzhou, China, 510623

WCAD Reseller





TOP 5 REASONS TO CHOOSE ZWCAD

FASTER AND SNOOTHER

1.Seamless DWG Compatibility 2.Code-level Compatible API

3.Smooth Workflow Between Desktop And Mobile Devices

4.Time-saving Innovative Tools

5.Perpetual License With Flexible Upgrades What will you feel about ZWCAD at first hand? FAST. We know how cool it will be to open drawings, create design and share works at a high speed. Now with the upgraded graphic engine, it's fast and smooth, unprecedentedly.



BEFORE YOU START: CONTINUE YOUR HABITS

All details for you to create amazing things.

CONTENT

1.Before You Start: **Continue Your Habits**

•Seamless DWG Compatibility •Familiar Classic & Ribbon Interfaces •Customize User Interface

2.Start From Scratch: Visualize Your Ideas

•Associative Dimension Images •Multi-line Text Revision Cloud •External References Layer Block Mleaders •Table •Super Hatch Lockup / Unlock

3. Further Your Design: **Tools Saving Your Time**

•Tool Palettes Design Center •Dynamic Block Annotative Object ·All-in-One Reference Manager •Quick Calculator ·Block Attribute Manager •File Compare SmartMouse SmartVoice SmartSelect

4.3D Modeling: From 2D To 3D

•Viewing Modeling Visualizing

5. Share It: **Easier Collaboration**

•Plot •Smart Plot Publish •Etransmit •CAD Pockets

6. Make It Your Own: **Powerful Customization** ·Code-level Compatible API

•Lisp Debugger •Development Service



more fluent.

You can toggle easily between Classic and Ribbon interfaces without restarting ZWCAD. What's more, both Dark and Light color schemes are available to satisfy your different preferences.

You can customize your ZWCAD menu, commands, toolbars, hotkeys, and aliases. Together with the familiar interface and easy-to-use commands, ZWCAD brings you comfortable design environment to conduct efficient design work.



The seamless .dwg compatibility enables you to open and continue your previous design work, and share your drawings with coworkers and clients, making the workflow



Familiar Classic & Ribbon Interfaces



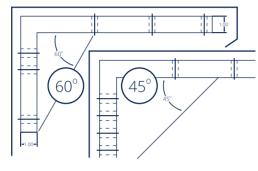
Customize **User Interface**



START FROM SCRATCH: VISUALIZE YOUR IDEAS

Associative Dimension

Dimensions can be generated to annotate values, locations and orientations. They can be automatically adjusted along with the geometric objects, which is intelligent and ensures that the dimensions are the updated ones.





other styles.

Layer 1

Layers help you easily manage different types of objects in design. By putting different objects into different layers, you can conveniently turn them on and off, or change their properties in a powerful Layer Manager palette during the drafting process.

By inserting DWG files as external references, everyone in your team can collaborate together on large drawings without increasing the size of drawing files by much.

Multi-line Text

The In-place MText Editor is the best way to create multi-line texts with abundant text styles and paragraph settings. When you edit the texts inside the editor, what you see is what you get, which means that the texts in the drawing can be updated instantly.



By inserting and editing images in various formats such as BMP, TIFF, GIF, JPG, ECW, JP2 and TARGA easily with ZWCAD's image processing engine, you can conveniently refer to or design on them to assist your drawings.

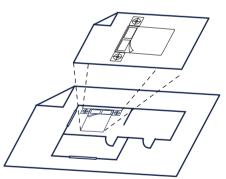
Fr

Revision clouds help call attention to the areas of a drawing that contain revisions. You can also convert objects such as circles, ellipses or polylines to revision clouds or select



Revision

Cloud



Images

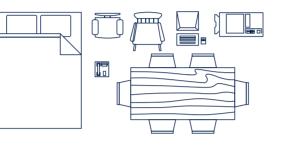


START FROM SCRATCH: VISUALIZE YOUR IDEAS

Block

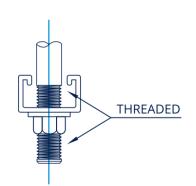
8

You can create a block through associating several objects, and reference or use it in the same or a different drawing, making your design more convenient and standardized.





Mleader



Mleader helps connect multiple leaders for a same annotation, or add a leader to an existing Mleader object, saving a lot of time because you can immediately check all the leaders which belong to a specific annotation.



You can lock an object with a password by Lockup function so that it is visible but cannot be edited, avoiding making changes to it mistakenly. You can also make it editable again by the Unlock function.

You can easily create and modify tables in your drawings to clearly present data, materials and other information.

	CONC.PILE SCHEDULE		
MARK	PILE NO.	LENGTH	VERTICAL REINFORC EMENT
P - 1	16"[406]	25' - 0"[7620]	4 - 15Mx19' - 0"[5791]
P - 2	16"[406]	30' - 0"[9144]	4 - 15Mx23' - 0"[7010]
P - 3	16"[406]	34' - 0"[10363]	4 - 15Mx26' - 0"[7925]
P - 4	16"[406]	38' - 0"[11582]	4 - 15Mx32' - 0"[9754]
P - 5	24"[610]	32' - 0"[9754]	6 - 20Mx24' - 0"[7315]
P - 6	24"[610]	36' - 0"[10973]	6 - 20Mx27' - 0"[8230]

Table

Not only can you fill the enclosed area or object with a solid, gradient or predefined hatch pattern with Hatch, but blocks, external drawings or images can also be used as hatch patterns with Super Hatch. Your hatch patterns are customizable.

Lockup / Unlock 🦯

Super Hatch 🗸

FURTHER YOUR DESIGN: TOOLS SAVING YOUR TIME

Tool Palettes

The Tool Palettes enable you to store and manage all your frequently -used design resources and functions, no matter it's a block, a hatch pattern or a red dash line, with all the properties like colors, layers and line types. You can directly use them in your drawings, saving you a lot of time.

Design Center



Dynamic Block

Dynamic Blocks can be inserted and displayed, which makes it more convenient for you to modify the blocks simply by clicking the grips.

Open 30° Open 45^o Open 60° Open 90° Closed

It allows you to search and access

any CAD resources stored in your

computer or other computers on your local network. You can insert layers, line types, text styles, blocks, etc. from other drawings to the current, enabling you to design

with more resources.

ingt dwg 🗙 🖬

1

----- 44

> Annotations like dimensions and texts can be set as Annotative Objects, which means that their sizes can be adjusted automatically according to different view scales in Model space or Layout viewport, to guarantee their readability on screen and in plotting.

All types of Xref managers have been integrated into one, so that you could manage assorted reference files more efficiently.

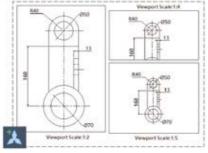


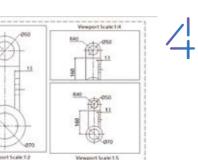
Without switching the windows, you can calculate in ZWCAD just as you would with a desktop calculator.

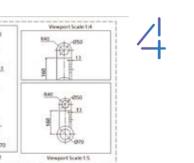
You can easily view, edit, and synchronize the attributes that have already been attached to a block in the current drawing with the Block Attribute Manager.

Selectbjodi		Book
Tag	Prompt	Defeu
TENNLMER	Enter	1
SHEETHAMEER	Enter	303
VIEWALPEER-D	Driter	1
SHEETNUMBER &	Enter	201
found in the drawing	g: 1	Fe

Annotative Object







10





Quick Calculator

Sync Barra (ja Nove Deven çdi... Benove the model space 1 OK Cencel telp

Block Attribute Manager





FURTHER YOUR DESIGN: TOOLS SAVING YOUR TIME

3D MODELING: FROM 2D TO 3D



12



Modeling

Viewing

You can easily create and modify 3D models with modeling tools such as Solid, Surface and Mesh.

Visualizing







SHARE IT: EASIER COLLABORATION

You can plot drawings to both files and paper with STB or CTB style, and finetune the results by overriding layer properties

e frames can	-21 22	
m the Model	BRAT BRAT	HEAT BE
and. A more	+	8
is realized.	PT-102	Harris C

00	
Record Brand	

0

90

100.0

A drawing in Model space and Layout viewport can be published to a single or multi-page DWF file or plotter, which allows you to share drawings with coworkers or clients safely and quickly.

in viewports, adding a plot stamp or setting the paper size, plot scale, etc.

With Smart Plot, multiple frames can
be plotted all at once from the Model
space by ZWPLOT command. A more
efficient plotting process is realized.

(Section)

Publish

Smart Plot

Plot

NNHNH	Bistduratio	n Address	
Descriptions -	fage and a	ban 1. bont	1
Parametri Januar	Public Tabara		- 4-1-1
-		nes Trabase	
Aug		bett ter	
	here .	And And	
Fate Sea.	Lane Schronier	Deltradate	
	The second growth of the	hate	

Etransmit

Etransmit improves the collaboration efficiency between you and your clients – with a simple click, all of the related drawings, images, external references, fonts and other support files can be collected and put into one package.

0
Constanting
4
rhe. Taranta Segn.
- No fact. OK





14





CAD Pockets provides a mobile and cloud-based solution to you, which

enables you to view, edit, annotate,

with your colleagues anywhere and

share and discuss .dwg drawings

anytime with online storage.

15

MAKE IT YOUR OWN: POWERFUL CUSTOMIZATION

ZWCAD VS ACAD

Code-level Compatible API

16

1

To better serve your needs, we've built a developer network for third-party developers to work on an array of add-ons, which make your design easier and more efficient.



Lisp Debugger

Image: Section of the section of th				
Image: Section 1 Image: Section 2 Image: Section 2 Image: Section 2 Image: Section 2 Image: Section 2 Image: Section 2 Image: Section 2 Image: Section 2 Image: Section 2 Image: Section 2 Image: Section 2 Image: Section 2 Image: Section 2 Image: Section 2 Image: Section 2 Image: Section 2 Image: Section 2 Image: Section 2 Image: Section 2 Image: Section 2 Image: Section 2 Image: Section 2 Image: Section 2 Image: Section 2 Image: Section 2 Image: Section 2 Image: Section 2 Image: Section 2 Image: Section 2 Image: Section 2 Image: Section 2 Image: Section 2 Image: Section 2 Image: Section 2 Image: Section 2 Image:	÷			
Comparison C	4	Parties and a second second	9. Z.	
 I mail and the second method of the se	2	Committee of the second s		
S - Company and an analysis of the second seco		bridgebol (
A substance substance A substance sub				
Comparison C				
 A manufacture production to the term m				
na mana ana ana ana ana ana ana ana ana			3	
Name Inspire Notana		Sectors.		
Integrate Declaration				
[1] M. M. Market, and M. Market, Phys. Rev. Lett. 19, 111 (1997).				
		A Design of the second se	(married and the second se	
A CONTRACTOR OF A CONTRACTOR O	1		127	

Developed based on VS Code from Microsoft[™], Lisp Debugger is now available for you to debug and modify lisp programs easily. Now you can write your lisp programs more accurately.

Development Service

With customized development service based on ZWCAD, you can make ZWCAD fitter with your workflow. If you need relevant service, please feel free to contact our local resellers to get more information.

		ZWCAD	ACAD
		Std Pro	LT FULL
Compatibility	Compatible with DWG/DXF Import DGN	• •	• •
Interface	Classic and Ribbon Interfaces	• •	• •
	Customize User Interface (CUI)	• •	• •
	Dark / Light UI Tool Palettes		
	Properties Palette		
	Dynamic Input	• •	• •
	Auto-complete Command Entry	• •	• •
	Drawing Tab Switching Adaptive Grid	• •	• •
Annotation	Leader & MLeader	• •	• •
	Associative Dimension	• •	• •
	Text and MText	• •	• •
	Annotative Object	• •	• •
	Revcloud	• •	• •
	Text In-place Editing Hatch / Gradient Hatch		
	Super Hatch		
	Tables & Table Styles	• •	• •
	Field	• •	• •
Layer	Layer Properties Manager	• •	• •
Layer	Layer Filter		
	Layer State Manager	• •	• •
Xref, Block &	OLE	• •	• •
Attribute	Raster Images	• •	• •
Attribute	Underlay (DWG, DWF(x), PDF)	• •	• •
	Xrefs In-place Editing Multiple Blocks Inserting		• •
	Block Attribute Manager	• •	• •
3D	Solid, Surface, Mesh Modeling	•	•
	Photorealistic Rendering	•	•
	Visual Style	• •	•
	ACIS Viewing 3D Orbit	• •	• •
Programming	MNU, MNS and MNL File Support	• •	• •
Frogramming	ActiveX API	• •	•
	LISP Support	• •	•
	Visual Basic for Applications (VBA)	•	•
	Runtime Eextension (ZRX/ARX)	•	•
	.NET Lisp Debugger	• •	•
Output	CTB & STB Plot Style	• •	• •
	Plot	• •	• •
	Publish	• •	• •
	Export	• •	• •
	eTransmit Data Extraction		• •
		• •	• •
Innovation	SmartMouse	• •	
	SmartVoice SmartSelect	• •	
	SmartPlot		
	Barcode & QR Code	•••	
Others	File Compare	• •	• •
	Quick Calculator	• •	• •
	Match Property		• •
	Group Ouick Select		• •
	Multiline and Multiline Style	• •	•
	Parametric Drawing		•



SEE HOW CAD CUSTOMERS COMMENT ON ZWCAD



"ZWCAD makes designing and processing much faster in large projects. Together with a resonable price, it really helps maintain and improve the quality of our work."

Guilherme, CIO of CASAIS Group



"We use ZWCAD to edit and simplify design work. A wide range of functions of the product allow us to work comfortably without any problem. The functionality of ZWCAD certainly meets our requirements."

Jadwiga Sztelwander, Director of Deltamarin Poland

"It is perfectly compatible with our former CAD solution, and enables us to cowork with the downstream seamlessly. It is easy-to-use so that our designers don't need to learn again."

Adaphol Nillaor, Project Relation of CH. Karnchang





18

All trademarks, trade names or company names referenced herein are used for identification only, and belong to their respective holders Copyright 2008-2020 ZWSOFT CO., LTD.(Guangzhou) All rights reserved. Reproduction in any form without the permission of the copyright holder is prohibited by law.